


MONTHLY MEMBERSHIP PROGRESS REPORT

District 201N3

Results as of: 1/31/2016

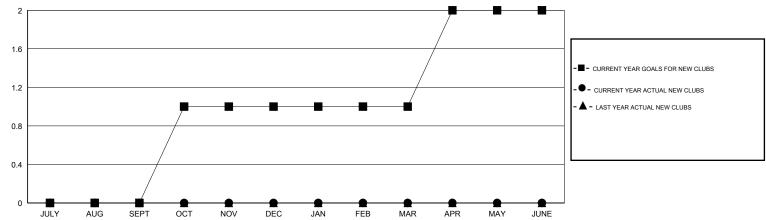


LOCATION AUSTRALIA

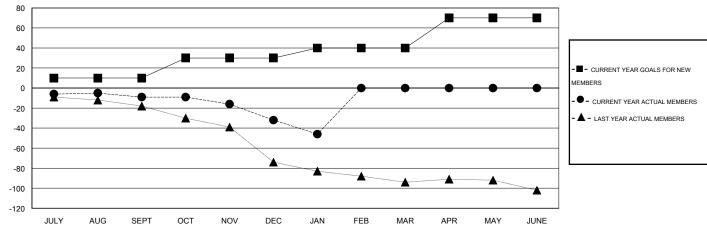
GMT CA 7

		Clubs					Members		
RESULTS FOR 2015-2016					RESULTS FOR 2015-2016				
QUARTER	NEW CLUB GOAL	NEW CLUBS	DROPPED CLUBS	NET GAIN/LOSS	QUARTER	NEW MEMBER GOAL	CHARTER AND NEW MEMBERS ADDED	DROPPED MEMBERS	NET GAIN/LOSS
JULY/AUG/SEPT	0	0	0	0	JULY/AUG/SEPT	10	37	46	-9
OCT/NOV/DEC	1	0	0	0	OCT/NOV/DEC	20	26	49	-23
JAN/FEB/MAR	0	0	0	0	JAN/FEB/MAR	10	3	17	-14
APR/MAY/JUNE	1	0	0	0	APR/MAY/JUNE	30	0	0	0

GOALS AND ACTUAL NEW CLUBS CUMULATIVE



GOALS AND ACTUAL MEMBERS CUMULATIVE



DROPPED CLUBS: 0 DROPPED MEMBERS		30 CLUBS OF 62 ADDED 1 OR MORE NEW MEMBERS	GENDER DISTRIBUTION MALE 830 (64.44%) FEMALE 458 (35.56%)	
DECEASED CLUB CANCELLED OTHER	8 0 104	CLICK HERE FOR HEALTH ASSESSMENT DATA	FAMILY UNIT MEMBERS HEAD OF HOUSEHOLD	242 119
TOTAL	112		NON-HEAD OF HOUSEHOLD	123